Project Name: Fixture Type:

Fixture Code: Quantities:





OOOOH dazzles up traditional linear lighting concepts with an innovative louver system. An array of ellipses is incurved to conform to a tunnel-shaped profile creating a subtle aesthetic and sublime lighting effect. The louver system not only tempers the starkness of the commonly exposed diffuser and adds an enchanting decorative feature, but also offers visual comfort by minimizing glare. The injection-molded louvers come in 5 finishes: Black for the highest glare control, White for higher reflectance and performance, and for an interior design enhancement, satinized finishes Satin Chrome, Satin Gold, and Satin Champagne. Build a continuous lighting plan with the new Systems option.

GENERAL SPECIFICATION

Body

Aluminum.

Suspension

Steel cables.

Integral Emergency system

Emergency option provides a 1.5 hour (3 hours for EU) emergency lighting facility. The self contained system includes the inverter module, NiCad batteries, LED charge indicator and test switch (NA only). Not available with a 347V supply.

PoE

Can integrate into your data network via Power over Ethernet (PoE) connectivity.

Reported L70 @25°C (77°F)

> 60,000 hrs @ 2000 lumens/ft (6000 lumens/m)

Approvals

Damp Location (Indoor use only).

Design

US Pat. No. D969,395.

MOUNTING & OPTICS







Suspended Direct Suspended Direct/Indirect

DoF

Finish

Powder coated.

Power cable

Silver braided.

Drivers

HPF electronic drivers for 120-277V, 347V (EU-240V).

Diffusers

Opal acrylic.

Mechanical

Luminaires mount directly over J box (by others - North America only).

Estimated L70 @25°C (77°F)

>165,000 hrs @ 2000 lumens/ft (6000 lumens/m)

Delivered Lumens

Delivered lumens & LPW based on 4000K, CRI 80+.

Designed by

Serge Cornelissen.

HOW TO ORDER

A. LUMINAIRE

HLNQ1P01 29" Sq, Direct **HLNQ1P02** 53" Sq, Direct **HLNQ1P05** 29" x 53", Direct **HLNQ2P01** 29" Sq, Direct/Indirect

HLNQ2P02 53" Sq, Direct/Indirect **HLNQ2P05** 29" x 53", Direct/Indirect

For larger sizes, refer to Ooooh Systems. One power cord for every 50 linear ft.

B. LOUVER

LV2 Black LV3 White LV4 Satin Chrome LV6 Satin Gold

LV9 Satin Champagne

C. LUMENS/FT (DIRECT)

 LPF010 100 lm/ft
 LPF020 200 lm/ft
 LPF030 300 lm/ft
 LPF040 400 lm/ft

 LPF050 500 lm/ft
 LPF060 600 lm/ft
 LPF070 700 lm/ft
 LPF080 800 lm/ft

Lumens/ft are determined by the color of the Louver. Consult website for available lumens/ft based on selected louver.

D. LUMENS/FT (INDIRECT)

LPG000 Not required **LPG025** 250 lm/ft **LPG050** 500 lm/ft **LPG075** 750 lm/ft

LPG100 1000 lm/ft **LPG120** 1200 lm/ft **LPG160** 1600 lm/ft

E. CRI

CR80 CRI 80+ **CR90** CRI 90+

F. CCT (DIRECT)

CCT (INDIRECT)

CTB00 Not required **CTB30** 3000K **CTB35** 3500K **CTB40** 4000K

G. DIRECT DIFFUSER

DD4 Comfort diffuser

H. INDIRECT DIFFUSER

UD0 Not required **UD1** Clear diffuser (Batwing)

I. BLACKOUT PLATE

UB00 Not required **UB** Blackout plate ¹

¹ High output diffuser, all data shown based on this diffuser.

² 5% reduction from DD3. The Comfort lens provides better control and softer distribution.

¹ Available on a per foot basis. May be required to prevent lighting up duct work in a loft type application.

J. VOLTAGE

V1 120/277V **V2** 240V ¹ **V3** 347V ² **V4** Low Voltage ³

K. DIMMING (REMOTE)

DA01 0-10V Dimming 1.0% **DA02** 0-10V Dimming 0.1% ¹ **DA20** DALI Dimming 0.1% ¹ **DA21** DALI Dimming 1.0% ¹

DA30 DSI/switchDim DA45 PoE 3

L. CEILING TYPE

G1 Grid ceiling ¹ **H1** Hard ceiling ²

The cost of canopies, power cables, connection mechanisms and endcaps for the fixture has been added to these items.

M. SUSPENSION

HLA03 3ft cable suspension **HLA06** 6ft cable suspension **HLA09** 9ft cable suspension

N. FIXTURE FINISH

FA01 WhiteFA02 Black Metallic - TexturedFA20 Silver Metallic - TexturedFA25 Gold MetallicFA27 Wood grain - Light Cherry 1FA28 Wood grain - Dark Walnut 1FA44 Midnight Blue Metallic - TexturedFA45 Copper MetallicFA46 Charcoal Metallic - TexturedFA47 Bronze Metallic - TexturedFA52 Champagne MetallicFA53 Red Metallic - Textured

O. CANOPY FINISH

CF01 WhiteCF02 Black Metallic - TexturedCF20 Silver Metallic - TexturedCF25 Gold Metallic

CF44 Midnight Blue Metallic - Textured CF45 Copper Matallic CF46 Charcoal Metallic - Textured CF47 Bronze Metallic - Textured

CF52 Champagne Metallic CF53 Red Metallic - Textured

P. EMERGENCY

E0 Not required **E1** Emergency system - Integral ¹ **E3** Emergency generator circuit ¹

Q. CIRCUITS

CS1 Single circuit **CS2** Dual circuit

R. SENSORS

SR00 Not required **SR01** Enlighted ¹ **ST01** Osram Encelium ¹ **SV01** Philips ¹

¹ Not available in North America.

² Available with DA01 dimming only.

³ Available with DA45 dimming only.

¹ Not available with V3.

² Available with V4 only.

¹ Combo kit provided includes installation to T-bar and through tile mount.

² Designed for drywall ceilings.

¹ Longer than normal lead times may apply, consult factory.

¹ Available upon request, consult factory for details. Not available in 347V.

¹ Available upon request, consult factory for details. Not available in 347V.

LOUVER



Red Metallic -

Textured

Champagne Metallic

Bronze Metallic -

Textured

CANOPY FINISH

Charcoal Metallic -

Textured



APPROVALS







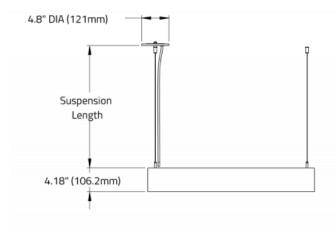


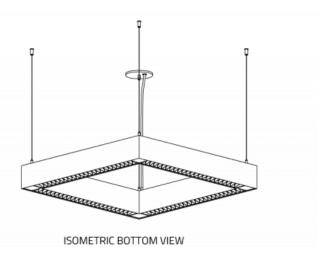


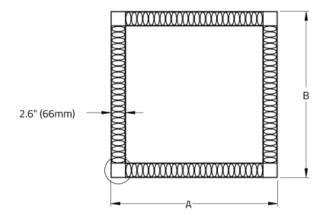
IP20

¹ Longer than normal lead times may apply, consult factory.

DIMENSIONAL DIAGRAMS







Luminaire	А	В
HLNQ1P01/HLNQ2P01	29.19" (741.4mm)	29.19" (741.4mm)
HLNQ1P02/HLNQ2P02	53.19" (1351.0mm)	53.19" (1351.0mm)
HLNQ1P05/HLNQ2P05	29.19" (741.4mm)	53.19" (1351.0mm)