
Project Name: Fixture Type:


Fixture Code: Quantities:











MICRO FLARE is about elegance and allure. Two splayed panels reveal an inner trim that creates the perception of a duplex material. The regressed end cap adds a fourth dimension to the seriffed profile and draws out the inner finish as a color accent. MICRO FLARE is perfect for interiors that call for textures and duotones. With a UGR <19, the LEDs are perfectly pitched to optimize light performance and visual light diffusion so that the inner trim is accentuated, not washed out. MICRO FLARE is a stylish expression of the performance light concept suitable for projects where aesthetics and function go hand in hand.

GENERAL SPECIFICATION

Body

Aluminum.

Suspension

Steel cables.

PoE

Can be integrated into your data network via Power over Ethernet (PoE) connectivity.

Mechanical

Luminaires mount directly over J box (by others).

Integral Emergency system

Emergency option provides a 1.5 hour (3 hours for EU) emergency lighting facility. The self contained system includes the inverter module, NiCad batteries, LED charge indicator and test switch (NA only). Not available with a 347V supply.

Delivered lumens

Delivered lumens & LPW based on 4000K CRI 90+

Design

US Design Patent Pending

Finish

Powder coated.

Power cable

Silver braided

Drivers

HPF electronic drivers for 120-277V, 347 (EU-240V). Drivers are integral.

Diffuser

Opal acrylic.

Reported L70 @25°C (77°F)

> 60,000 hrs @ 1800 lumens/ft (5900 lumens/m)

Estimated L70 @25°C (77°F)

> 165,000 hrs @ 1800 lumens/ft (5900 lumens/m)

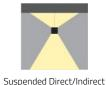
Approvals

Damp Location (Indoor use only).

Designed by

Serge Cornelissen.

MOUNTING & OPTICS











PoE

Declare

HOW TO ORDER

A. LUMINAIRE

MFLR1P Direct MFLR2P Direct/Indirect

All data based on max values, consult Performance Data download for more details. One power cord for every 50 linear feet.

B. LENGTH OF RUN

SFA_ _ _ _

Order in 2ft increments starting at 4ft

C. MAX LENGTH PER SECTION

SL04 4ft **SL06** 6ft **SL08** 8ft **SL10** 10ft

SL12 12ft

You can select the preferred maximum length per segment, to account for transportation and building constraints. Example: If a 40ft run is required and SL12 (3658mm) is selected, we would provide 4 3048mm segments. For special requirements, please contact sales@betacalco.com.

D. LM/FT (DIRECT)

LPF010 100 lm/ft **LPF020** 200 lm/ft **LPF030** 300 lm/ft **LPF040** 400 lm/ft

E. LM/FT (INDIRECT)

 LPG000 Not required
 LPG020 200 lm/ft
 LPG040 400 lm/ft
 LPG060 600 lm/ft

 LPG080 800 lm/ft
 LPG120 1200 lm/ft
 LPG120 1200 lm/ft
 LPG140 1400 lm/ft

F. CRI

CR90 CRI 90+

G. CCT

CTA30 3000K **CTA35** 3500K **CTA40** 4000K

H. DIFFUSER - DIRECT

DD3 Diffused Light Diffuser

I. DIFFUSER - INDIRECT (BATWING)

UD0 Not required **UD1** Clear diffuser

J. UPLIGHT BLACKOUT PLATE

UB00 Not required **UB__** Blackout plate ¹

K. VOLTAGE

V1 120/277V **V2** 240V ¹ **V3** 347V ² **V4** Low Voltage ³

³ Only available with DA45 dimming.



¹ Available on a per foot basis. May be required to prevent lighting up of duct work in loft style applications.

¹ Not available in North America.

² Only available with DA01 dimming.

L. DIMMING

DA01 0-10V Dimming 1.0% **DA02** 0-10V Dimming 0.1% ¹ **DA20** DALI Dimming 0.1% ¹ **DA21** DALI Dimming 1.0% ¹

DA30 DSI/switchDim ² **DA45** PoE ³

M. CEILING TYPE

G1 Grid ceiling ¹ **H1** Hard ceiling ²

N. SUSPENSION

HLA03 3ft cable suspension **HLA09** 9ft cable suspension **HLA09** 9ft cable suspension

O. FIXTURE FINISH

FA01 White FA02 Black Metallic - Textured FA20 Silver Metallic - Textured FA53 Red Metallic Textured

P. INSIDE TRIM FINISH

FB01 White **FB02** Black Metallic - Textured **FB20** Silver Metallic - Textured **FB25** Gold Metallic

FB53 Red Metallic - Textured

Q. CANOPY FINISH

CF01 White CF02 Black Metallic - Textured CF20 Silver Metallic - Textured CF53 Red Metallic Textured

R. EMERGENCY

E0 Not required **E1** Emergency system – Integral **E3** Emergency generated circuit ¹

S. CIRCUITS

CS1 Single circuit **CS2** Dual circuit

T. SENSORS

SR00 Not required SR Enlighted 'ST Osram Encelium 'SV Philips '

¹ Not available with V3.

² Not available in North America.

³ Only available with V4.

¹ Combo kit includes installation to T-bar and through tile mount.

² Designed for drywall ceilings.

¹ Available upon request, consult factory for details. Not available with 347V.

¹ Available upon request, consult factory for details. Not available with 347V.

TECHNICAL DATA

LUMINAIRE

All data based on max values, consult Performance Data download for more details. One power cord for every 50 linear feet.

Code	MFLR1P	MFLR2P
Light Direction	Direct	Direct/Indirect
Lms/Ft Direct	400	400
Lms/ft Indirect		1400
Watts/Ft Direct	5	5
Watts/Ft Indirect		12
LPW Direct	109	109
LPW Indirect		144

FIXTURE FINISH









White

Black Metallic - Textured Silver Metallic - Textured Red Metallic Textured

INSIDE PANEL FINISH











White

Black Metallic - Textured Silver Metallic - Textured

Gold Metallic

Red Metallic - Textured

CANOPY FINISH









White

Black Metallic - Textured Silver Metallic - Textured Red Metallic Textured

APPROVALS











DIMENSIONAL DIAGRAMS

